

This is not a customer document and is for Financial Advisers only.



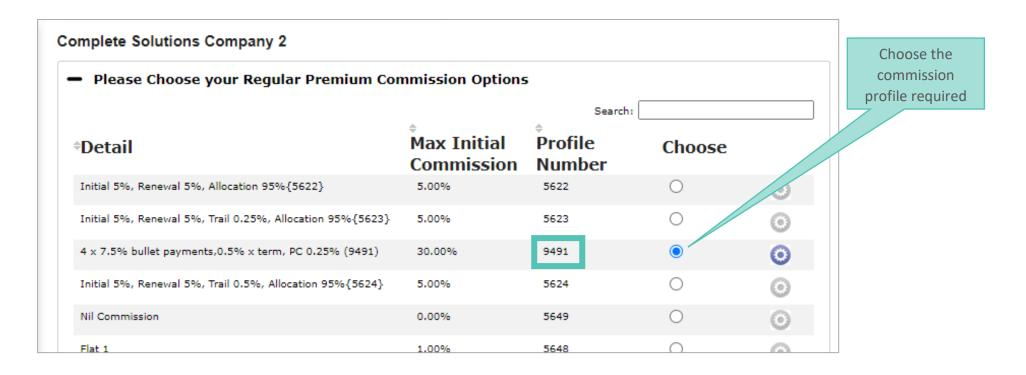
Complete Solutions 2: Regular & Single Premium Commission Selection

Complete Solutions Company 2 - Please Choose your Regular Premium Commission Options Search: Max Initial **Profile Detail** Choose Commission Number Initial 5%, Renewal 5%, Allocation 95% (5622) 5.00% 5622 Initial 5%, Renewal 5%, Trail 0.25%, Allocation 95% (5623) 5623 5.00% 4 x 7.5% bullet payments, 0.5% x term, PC 0.25% (9491) 0 30.00% 9491 Initial 5%, Renewal 5%, Trail 0.5%, Allocation 95% (5624) 5.00% 5624 Nil Commission 0.00% 5649 Flat 1 1.00% 5648 Flat 2 2.00% 5647 Flat 3 3.00% 5646 Flat 4 4.00% 5645 Flat 5 5.00% 5644 Flat 5 at Base 1% AMC 5.00% 6012 Flat 5 at Base 1.25% AMC 5.00% 6013 Other Commission Option 0.00% 5609 Further instruction to follow Showing 1 to 13 of 13 entries ♣ Please Choose your Single Premium Commission Options

Regular premium commission options available for selection.

Expand to see single premium commission options.

Complete Solutions 2: Regular Premium – 4 x 7.5% Bullet Option

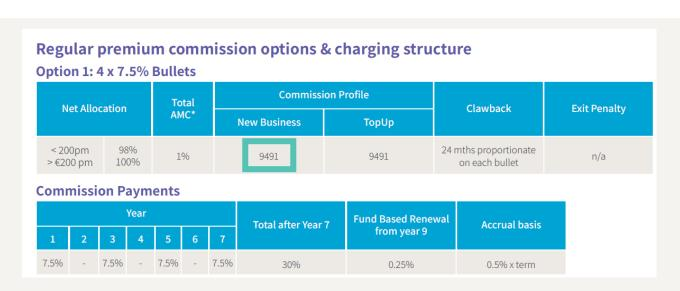


Complete Solutions 2 Product Guide

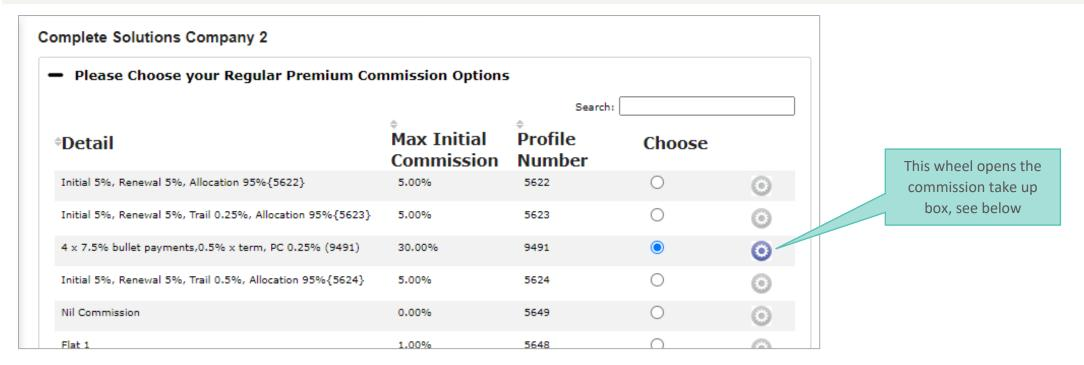
If unsure you can use the Complete Solutions 2 Product Guide as a reference.

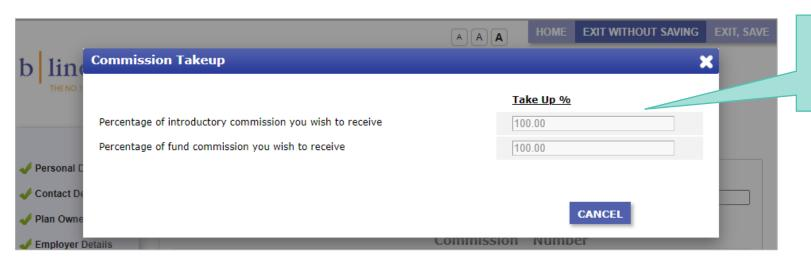
Use the profile number to select the required commission option.

CS2 Product Guide can be found on bline.ie or click here



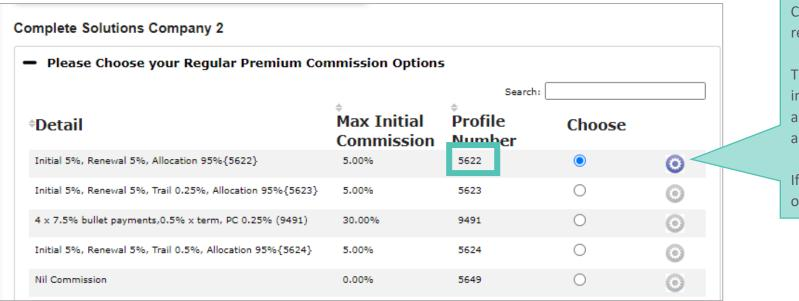
Complete Solutions 2: Regular Premium – 4 x 7.5% Bullet Option





There's no option to change the take up % on bullet commission profile

Complete Solutions 2: Regular Premium – Flat Initial & Renewal Option



Choose the commission profile required

The description sets out the maximum initial & renewal commission available along with the corresponding net allocation.

If a reduced amount is required, click on the wheel to change the take up %

Complete Solutions 2 Product Guide

If unsure you can use the Complete Solutions 2 Product Guide as a reference.

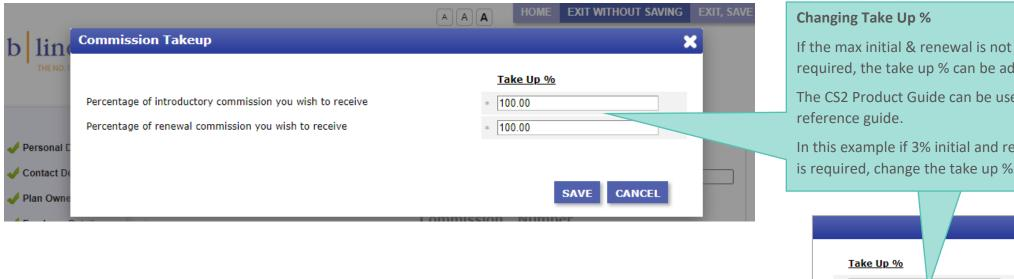
Use the profile number to select the required commission option.

The three numbers at the end of the profile number show the number that should be input in the take up % field when submitting online.

CS2 Product Guide can be found on <u>bline.ie</u> or click here

	Initial & Renewal Commission	Fund based trail commission	Net allocation	Total annual management charge (AMC)*	Commission profile number
	0.75% B	ase annual manage	ment charge option	s – with no trail com	mission
1	0%	0%	100%	0.75%	5622-000
2	1%	0%	99%	0.75%	5622-020
3	2%	0%	98%	0.75%	5622-040
4	3%	0%	97%	0.75%	5622-060
5	4%	0%	96%	0.75%	5622-080
6	5%	0%	95%	0.75%	5622-100

Complete Solutions 2: Regular Premium – Flat Initial & Renewal Option



required, the take up % can be adjusted.

The CS2 Product Guide can be used as a

In this example if 3% initial and renewal is required, change the take up % to 60.



Complete Solutions 2 Product Guide

If unsure you can use the Complete Solutions 2 Product Guide as a reference.

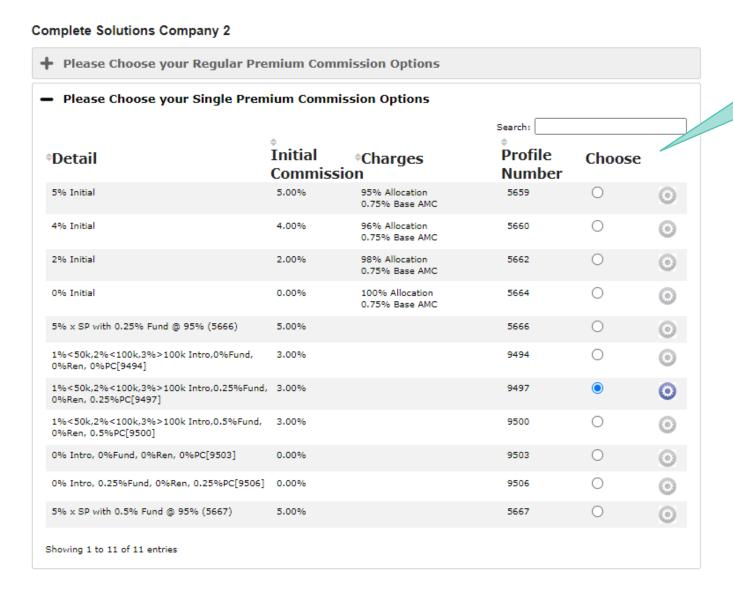
Use the profile number to select the required commission option.

The three numbers at the end of the profile number show the number that should be input in the take up % field when submitting online.

CS2 Product Guide can be found on bline.ie or click here

		Initial & Renewal Commission	Fund based trail commission	Net allocation	Total annual management charge (AMC)*	Commission profile number
		0.75% B	ase annual manage	ment charge option	s – with no trail com	mission
ľ	1	0%	0%	100%	0.75%	5622-000
	2	1%	0%	99%	0.75%	5622-020
	3	2%	0%	98%	0.75%	5622-040
	4	3%	0%	97%	0.75%	5622-060
	5	4%	0%	96%	0.75%	5622-080
	6	5%	0%	95%	0.75%	5622-100

Complete Solutions 2: Single Premium



Single premium commission options available for selection.

Complete Solutions 2: Single Premium – Initial Commission Based on Premium Size

Initial **Profile Detail †Charges** Choose Commission Number 5% Initial 5.00% 95% Allocation 5659 0 0 For some profiles the commission 0.75% Base AMC available will depend on the 0 4% Initial 4.00% 96% Allocation 5660 (3) Choose the 0.75% Base AMC premium size, this will be set out commission 2% Initial 2.00% 98% Allocation 5662 0 0 in the description. 0.75% Base AMC profile 0 0% Initial 0.00% 100% Allocation 5664 0 required 0.75% Base AMC 5% x SP with 0.25% Fund @ 95% (5666) 5.00% 5666 1%<50k,2%<100k,3%>100k Intro,0%Fund, 3.00% 0 9494 0%Ren, 0%PC[9494] 1%<50k,2%<100k,3%>100k Intro,0.25%Fund, 3.00% 9497 0 0%Ren, 0.25%PC[9497] 0 1%<50k,2%<100k,3%>100k Intro,0.5%Fund, 3.00% 9500 (0%Ren, 0.5%PC[9500]

Complete Solutions 2 Product Guide

If unsure you can use the Complete Solutions 2 Product Guide as a reference.

Use the profile number to select the required commission option.

CS2 Product Guide can be found on <u>bline.ie</u> or <u>click here</u>

Amount	Amount Commission		Total AMC*	Commission Profile		Net Allocation	Term to NRA	Clawback (months)			
	Initial	Trail		NB	Top Up	TV					
	0.75% Base AMC Option – no trail commission										
<€50k <€100k >€100k	1% 2% 3%	0%	0.75%	9493	9494	9495	100%	5 years	48mts		
	0.75% Base AMC Option – 0.25% trail commission										
<€50k <€100k >€100k	1% 2% 3%	0.25%	1%	9496	9497	9498	100%	5 years	48mts		

Complete Solutions 2: Single Premium – Flat Initial Commission

5% x SP with 0.25% Fund @ 95% (5666)	5.00%	5666	0	0
1%<50k,2%<100k,3%>100k Intro,0%Fund, 0%Ren, 0%PC[9494]	3.00%	9494	0	0
1%<50k,2%<100k,3%>100k Intro,0.25%Fund, 0%Ren, 0.25%PC[9497]	3.00%	9497	0	0
1%<50k,2%<100k,3%>100k Intro,0.5%Fund, 0%Ren, 0.5%PC[9500]	3.00%	9500	0	0
0% Intro, 0%Fund, 0%Ren, 0%PC[9503]	0.00%	9503	0	0
0% Intro, 0.25%Fund, 0%Ren, 0.25%PC[9506]	0.00%	9506	0	0
5% x SP with 0.5% Fund @ 95% (5667)	5.00%	5667	•	0

Choose the commission profile required

The description sets out the maximum initial commission available along with the corresponding net allocation.

If a reduced amount is required, click on the wheel to change the take up %

Complete Solutions 2 Product Guide

If unsure you can use the Complete Solutions 2 Product Guide as a reference.

Use the profile number to select the required commission option.

The three numbers at the end of the profile number show the number that should be input in the take up % field when submitting online.

CS2 Product Guide can be found on <u>bline.ie</u> or <u>click</u> here

	Initial	Fund based trail	Net allocation	Total annual management	Commission profile number						
	commission	commission	Necution	charge (AMC)*	New Business	Top Up					
	0.75% Base annual management charge options – plus 0.5% trail										
13	0%	0.5%	100%	1.25%	5658-000	5667-000					
14	1%	0.5%	99%	1.25%	5658-020	5667-020					
15	2%	0.5%	98%	1.25%	5658-040	5667-040					
16	3%	0.5%	97%	1.25%	5658-060	5667-060					
17	4%	0.5%	96%	1.25%	5658-080	5667-080					
18	5%	0.5%	95%	1.25%	5658-100	5667-100					

Complete Solutions 2: Single Premium – Flat Initial Commission

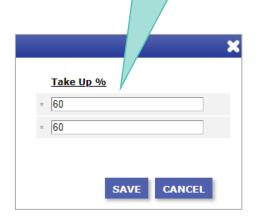


Changing Take Up %

If the max initial is not required, the take up % can be adjusted.

The CS2 Product Guide can be used as a reference guide.

In this example if 3% initial and renewal is required, change the take up % to 60.



Complete Solutions 2 Product Guide

If unsure you can use the Complete Solutions 2 Product Guide as a reference.

Use the profile number to select the required commission option.

The three numbers at the end of the profile number show the number that should be input in the take up % field when submitting online.

CS2 Product Guide can be found on <u>bline.ie</u> or <u>click</u> here

	Initial	Fund based trail	Net allocation	Total annual management	Commission profile number					
	commission	mmicción commicción		charge (AMC)*	New Business	Top Up				
0.75% Base annual management charge options – plus 0.5% trail										
13	0%	0.5%	100%	1.25%	5658-000	5667-000				
14	1%	0.5%	99%	1.25%	5658-020	5667-020				
15	2%	0.5%	98%	1.25%	5658-040	5667-040				
16	3%	0.5%	97%	1.25%	5658-060	5667-060				
17	4%	0.5%	96%	1.25%	5658-080	5667-080				
18	5%	0.5%	95%	1.25%	5658-100	5667-100				

